

## TICKET TIPS

CHINA






### TABLE OF CONTENTS

O1 Ticket Tips P.03

**O2** Grandstand Ticket Types P.04

So you might be planning to go to the Chinese Grand Prix and wonder which tickets you should get. Then this ticket tip guide might help. Here we will provide you with useful tips when selecting tickets for the Grand Prix.

Besides this there is a short overview per grandstand to give you an idea of what the views are with different ticket options. Good luck selecting your tickets. If there is anything you need help or support with, don't hesitate to reach out!





## 01. TICKET TIPS

To help you select the right tickets and get you well prepared for your trip to the Chinese Grand Prix, we have compiled a few ticket tips:



All of the grandstands offer views on a big tv screen so you won't have to miss any of the racing action.




If you purchase tickets for the same grandstand and for the same days in one order, you are guaranteed to sit together.



The Main Grandstand and Grandstands H & K are partially covered, the General Admission areas and Grandstand B are not.



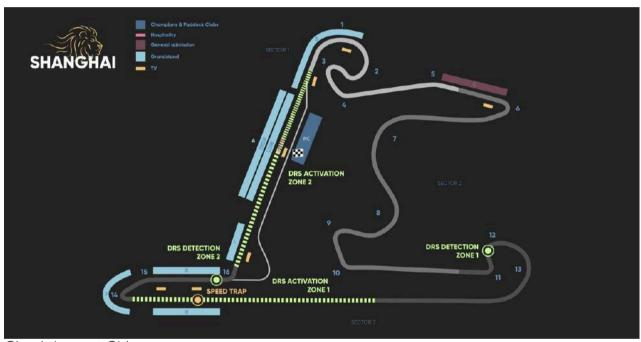
We recommend Grandstands H & K as there is often a lot of racing action over here.





# 02. GRANDSTAND TICKET TYPES

Below you will be able to find an overview of the different types of tickets which are available at the Chinese Grand Prix. Along with this you can find information on the views that the different tickets offer and if it is worth the price you pay for it.



Circuit Layout China



#### **GRANDSTANDS**

#### **MAIN GRANDSTAND**

The Main Grandstand is, as mentioned in the name, located on the main straight of the Shanghai circuit. It is divided into three parts:

- The Lower Deck is the lowest zone of the Main Grandstand. From here you can see the start grid and the pit boxes.
- The Upper Deck is the higher zone in het Main Grandstand. From here you can not only see the start grid and pit boxes, but you also have a panoramic view of a large part of the track.
- The Platinum Deck is located in the middle of the Grandstand. This deck has the best view of the starting grid and gives you acces to a platinum lounge.



View from Grandstand H

#### **GRANDSTAND H**

Grandstand H is located just before Turn 14, at the end of the circuit's long straight. From this grandstand, you will have a great view of Turns 14, 15, and 16. Grandstand H is covered, providing an added element of comfort.



#### **GRANDSTAND K**

Grandstand K is located between the corners 15 and the final corner 16. Here you can watch the drivers accelerate after the come out of turn 14 and brake before turn 16. It is located across from Grandstand H.

#### **GRANDSTAND B**

Grandstand B is located at the end of the Main Straight. You will have views of the action at turns 1 to 6. Besides this you will be able to see the starting grid and the Finish Line.



View from Grandstand B

#### **GENERAL ADMISSION**

General Admission tickets give you acces to one of the zones around the circuit. The zones are C,F,J or L. There is no assigned seating in these areas. We recommend to arrive early to take the best spots. The General Admission areas are grassy banks so we do recommend taking something with you to sit on.

From Zone C you will have a view of the cars coming out of turn 5 and heading into the sharp turn 6. General Admission area F is located alone the long straight of the circuit more towards turn 13. You will be able to see the cars exit this corner and heading into the first DRS activation zone. The third General Admission zone, zone J, is located around the outside of the hairpin at turn 14 giving you a great view of this corner. Lastly, Zone L is located along the main straight, right after turn 16 and before the Main Grandstand.



# ARE YOU READY FOR YOUR F1 ADVENTURE?



Chinese Grand Prix
Tickets



**Destination Guide** 



**Circuit Guide** 

Should you require any assistance, don't hesitate to reach out. We are here to help you get an amazing Race Experience!



+31 50 205 78 01



info@raceexperiences.com



<u>raceexperiences.com</u>

